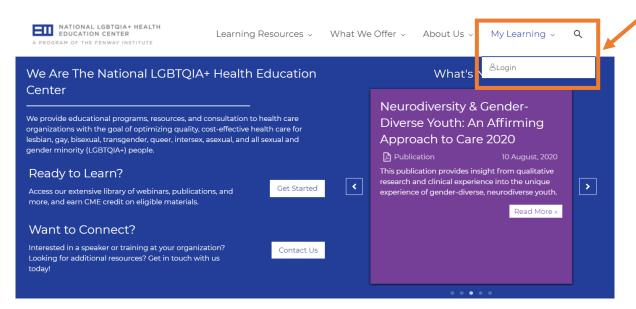
How to Register for The National LGBTQIA+ Health Education Center Webinars

Before you can watch specific webinars, you must first create an account with the National LGBTQIA+ Health Education Center.

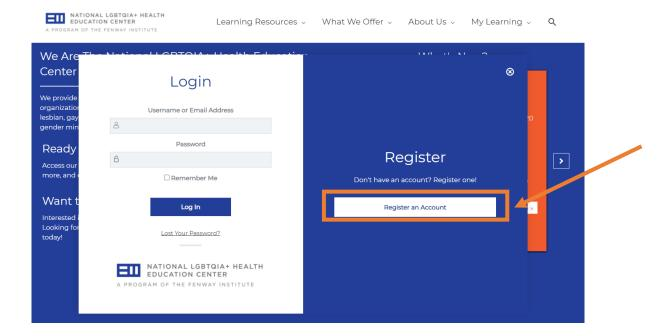
To do so, go to www.lgbtqiahealtheducation.org and click on "My Learning" in the top right and then on "Login" in the dropdown.



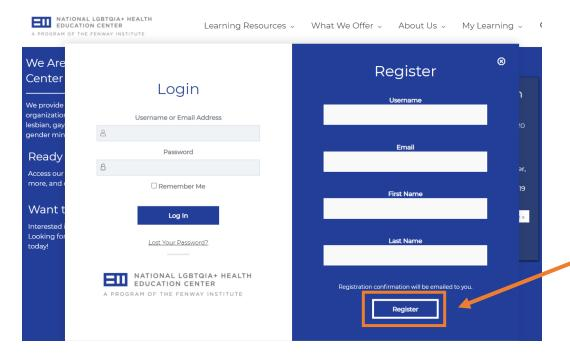
If you already have an account, you should log in with your email address.

If you have an account and have not logged in <u>since before December 4, 2019</u>, you will need to re-set your password to gain access to the site. <u>You can re-set your password here.</u>

If you do not have an account, you can register for an account here.

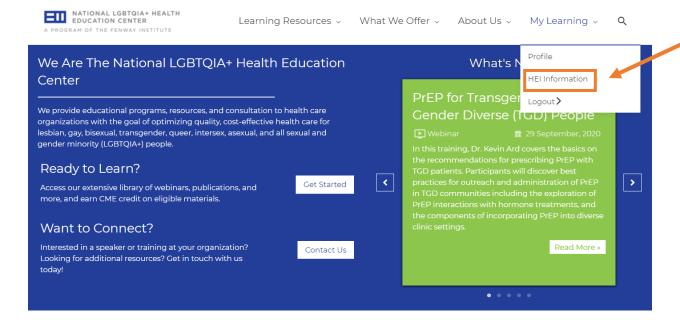


To register, you must complete all the information in the form.



After you click "register", you will receive an email with a link to set your account password.

Once you are logged into your account, if you wish to receive HEI credit, you will need to update your HEI information. To do that, click on "My Learning" and then "HEI Information."



You must complete <u>all the information</u> in the HEI form to receive credit.

